

# Фасадная клинкерная плитка ABC Klinkergruppe



### ABC ceramic facades and brick slips.







Images: Images on cover and facing page: Medical Specialist Centre, Bonn-Beuel

### INHALTSVERZEICHNIS

- 4 Medical Specialist Centre, Bonn-Beuel
- 6 German Aerospace Center
- 8 Kornmarkthaus, Bautzen
- 10 German facade prize 2014: Buchsbaumweg, Hamburg
- 12 New Salt Hall, Kiel
- 14 Vackov residential complex, Prague
- 16 Veringeck model project, Hamburg
- 18 Investment in education Osnabruck adult education centre
- **20** Ochtrup factory outlet centre new buildings in historic surroundings
- 24 Value retention and energy savings for public buildings
- **26** ABC ceramic facade in clinker format, administrative building in Laer / North Rhine-Westphalia (NRW)
- **28** Ceramic facade on ETIC system in variable architecture format, Utrecht high school, Amersfoort, Netherlands
- 32 State library renovation and new construction, Berlin
- **36** New construction with ceramic facades in clinker format Magnolia residential complex
- 38 Markona residential park, Cologne
- 42 Ceramic Facades and Brick Slips on Thermal Insulation / ETIC Systems
- **44** Thermal insulation and facade modernization in a few steps with the joint alignment system
- 46 A beautiful facade is not an accident
- 48 Product overview ABC ceramic facade in clinker format
- 52 Product overview ABC brick slips 14 and 10 mm
- 55 ABC ceramic facade in the living room
- 56 Product overview ABC water-struck ceramic facade
- 58 Brick slips in ABC long format
- 60 Product overview Brick slips in ABC long format
- 66 Product overview glazed ABC ceramic facade
- 71 Product overview ABC Creativa ceramic facade
- 75 Size overview -ceramic facades and brick slips
- 76 Pack and delivery data -ABC ceramic facades
- 77 Specifications
- 78 Warm wrapping saves heating costs
- 79 Helpful building renovation partner

## German facade prize 2014 – honourable mention: Buchsbaumweg, Hamburg


The U-shaped block perimeter development on Buchsbaumweg in Hamburg, - designed in the early 1930s with brick facades - has been brought up to contemporary energy standards using brick slips with a ETIC system. Nevertheless, the new Street facade design adheres closely to the original concept from the period of construction: Brick slips, with colours that replicate the historic artifact, accentuated building corners, bays and projecting masonry courses are as much a reminder of the original condition as the sills and mullions of the new, built-in windows.

In the jury's view, "the replication of the original street elevations in the course of a ETICS facade renovation" was particularly deserving of honourable mention.



Project data	
Prize:	German and Austrian facade prize 2014
Sponsor:	Brillux GmbH & Co. KG
Project:	Buchsbaumweg apartment complex,
	Hamburg
Execution:	AFB Fassadendämmung +
	Malereibetrieb GmbH, Hamburg
Design:	neumann + partner, Hamburg
Owner:	Baugenossenschaft dhu eG, Hamburg
ETIC System:	WDV-System I + III, Brillux, Münster

Old Hamburg special production





## Neue Salzhalle Kiel.




The Neue Salzhalle at the Kiel Seafish Market is the rehearsal stage for Kiel Theatre. Rehearsals of numerous large theatre productions take place on the premises in the course of the season. In addition, the building and adjacent area also function as a location for special events.

Neue Salzhalle, Seafish Market, Kiel



2103 Winterhude black-blue coloured



13

## Vackov residential complex, Prague

The design of this residential complex satisfies a multitude of requirements that are placed on modern urban buildings today. Considering the urban density of the city, a high measure of privacy was achieved here and the desire for a private house with garden was widely achieved.


The entire project consists of three building groups, each with 3–4 buildings. Their size, character and spatial organization create the potential for neighbourly living.

The permeability of the complex is achieved by semi-public paths between the individual building groups. The paths meet at a central plaza that serves as an informal centre for the residential complex.


While the wooden facades of the interior courtyards convey a feeling of warmth and security, the externally oriented brick facades emphasize the high value of the buildings.

### Project data

Project:	Vackov residential complex, Prague
Location:	Prague 3 - Zizkov, Czech Republic
Investor:	METROSTAV vackova Inc.
Floor area:	11.000 m <sup>2</sup>
	124 housing units,
	3 meeting rooms
Completion:	2011
Architecture:	Jiran Kohout architekti,
	s.r.o. Nabidka slu eb
	architektonicke kancela e.
	www.jkarch.cz



1828/0 Aubergine smooth, corners manufactured to specified angle, Project: KerVita Hamburg



15

## Investment in education -Osnabruck adult education centre.

The Osnabruck Land adult education centre (VHS) is delighted with the new construction of a training and administration building. 3800 m<sup>2</sup> of space is available for offerings in the areas of school leaving qualifications and adult education - a large piece of the future for the city's range of courses and events.

### **Project data**

1830/0 Texel smooth

Project:	Osnabruck adult education centre (VHS)
Client:	VHS Osnabrücker Land gGmbH
Construction period:	11/2009 -10/2010
Gross story area:	3.700 m <sup>2</sup>
Architecture:	Architekturbüro SHF, Werner Hüdepohl




1830/0 Texel smooth



### ABC-ceramic facades – Texel, Atlantis and Black glazed





# Ochtrup Factory Outlet Centre – new buildings in historic

### **BRICK ROTUNDA BY DOMINIKUS BÖHM**

The company "rotunda" built in 1942 by the Cologne master church builder Dominikus Böhm counts as one of the highlights of pre-war modern in North Rhine-Westphalia. Originally built as a warehouse for fabrics, the brick rotunda now houses a portion of the covered area of the Ochtrup Factory Outlet Center.


Architecturally, the clearly articulated rotunda stands in sharp contrast to the classicist Beltman building. With its combination of masonry and bands of glass, the style is inspired by the clear, no-frills architecture of the Bauhaus.

### Projektdaten

Project:	FOC Ochtrup
Site area:	85.000 m <sup>2</sup>
Investment volume:	approx. 52 million Euros
Retail space:	11.500 m <sup>2</sup>
	65 shops
FOC investor:	Thomas Dankbar
Architecture:	Schmiegel + Denne
	architecture, Ochtrup

FOC Ochtrup historic building





21

### FOC Ochtrup.

### **NEW USE FOR THE OLD PRODUCTION PLANT**

The Schmiegel & Denne architectural and structural engineering office in Ochtrup was commissioned with the task of expanding the retail areas.


The textile company's historic production halls were removed. New, small-scale "village streets" that offer space for the required 65 shops were built in the core area on an 85,000  $m^2$  site.

The investor's objective was to build a "third place" where the customer feels comfortable when he goes shopping in his leisure time. The aim was to implement an architecture that the customer identifies with - an architecture with recognition value and a lasting impression.

#### Project data


*	
Project:	FOC Ochtrup
Site area:	85.000 m <sup>2</sup>
Investment volume:	approx. 52 million Euros
Retail space:	11.500 m <sup>2</sup>
	65 shops
FOC investor:	Thomas Dankbar
Architecture:	Schmiegel + Denne
	architecture, Ochtrup

1822/0 Nordkap NF




1004/0 Naturbrand smooth





### 

# Value retention and energy savings for public buildings.



### SECURING EXISTING STOCK


The potential for energy cost savings in public buildings is considerable. More and more, these savings potentials are being exploited by the bodies responsible for these facilities.

Extensive renovation and energy saving measures were also implemented with ABC brick slips on an ETIC system at the school building on Denksteinweg in Hamburg.

Schüttorf R 0854 red coal-fired Hamburg format







# ABC ceramic facade in clinker format.




Administrative building in Laer / North Rhine-Westphalia (NRW

1826/0 Baltrum smooth



1826/0 Baltrum smooth



# State library renovation and new construction, Berlin

### AN IMPORTANT BERLIN BUILDING SITE

The centre that was lost to partial destruction has been given back to the Wilhelmine library building.

The new reading room was built in the middle of the great state library complex on "Unter den Linden" in Berlin. Germany's largest scientific university library has been expanded by the new construction.

ABC quarter brick, Berlin state library

#### **Project data** Project: Berlin state library Construction period: anticipated completion 2016 Scope: frontage length Unter den Linden: 107 metres length on Charlotten and Universitätsstrasse: 170 metres, Floors above ground: 13 New construction: 46,250 m<sup>2</sup> Estimated total cost: approx. 800 million euros Architecture: HG Merz Architekten with offices in Stuttgart and Berlin



33



View of ceramic facade





# State library renovation and new construction, Berlin

### BERLIN STATE LIBRARY, UNTER DEN LINDEN

The cubic light house of the new reading room picks up the proportions of its historic predecessor building. Its dimensions are constantly under-estimated: It fits almost modestly into the much larger, old Wilhelmine building, although Berlin Cathedral could easily be placed inside its area.

ABC 122 x 69 x 57 mm quarter bricks were used in the restoration of the large courtyard facades.

The new construction measures include the addition of two stories to the interior of the building and new construction of the reading room. The ceramic facade was created in the historic 122 x 69 x 12 mm quarter brick format on an ETIC system. ABC's ceramic developed the glaze colour for the new building based on the historic example of the courtyards.

### PLENTY OF SPACE FOR GOOD THOUGHTS

The restored and newly created ceramic courtyard facades are visible. They surround the glass cube with its translucent shell. A 36.5 m high, open air space was created in the interior - impressive.

The special feature of the double layered glass facade is its thermal deformation, which refracts the light and distributes it in a more pleasant manner. In the lower part of the cube, there is a wooden book shell which houses the workplaces and books.

www.hgmerz.com - architects museum designers www.staatsbibliothek-berlin.de

ABC quarter brick, Berlin state library



### ABC ceramic facade - quarter brick format

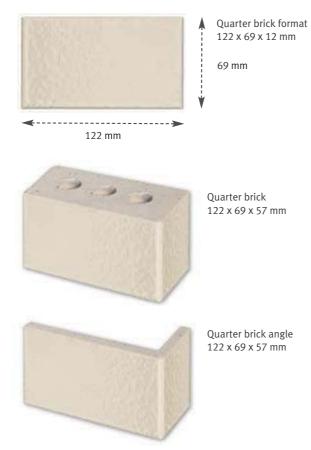


Interior view of the reading room

Berlin state library, 2014



# Ceramic facade manufactured in accordance with dimensional and colour specifications





### New construction with ceramic facades in clinker format.

In 2007, a new district with up-scale, owner-occupied apartments was built in Stettin. The Magnolia housing complex is distinguished by the special design of the row houses, its courtyards and green spaces. The upscale residential area in natural surroundings with excellent infrastructure are among the additional advantages of this development.

The limited materials used in the facade architecture, such as wood, rendering, clinker slips and the factory style of the large window elements give the entire residential area high value without breaking the established budget.

230 apartments were built and successfully marketed in the first construction phase. The successful Magnolia concept will be continued in a second construction phase. An additional 170 apartments will be built in 2008. A total of 12.000 m<sup>2</sup> of clinker slips were installed on the facades.




1924/0 Beige smooth



1924/0 Beige smooth

### ABC ceramic facade – Beige, Skagen and Elmshorn



### Markona Wohnpark Köln.

The MARKONA.TWO building project in Cologne-Neuehrenfeld was expanded by a further 76 owner occupied apartments in the 2nd phase. The apartments are distributed between a total of eight new buildings, which completes development of the 17.000 m<sup>2</sup> Markona residential park. In the process, 4 city residences with a total of 48 owner occupied apartments were built along Äusseren Kanalstrasse. Four garden buildings with a total of 28 apartments that open onto both the Markona residential park and the public Taku park were built in the interior area. Every apartment has open areas such as gardens, loggia, terraces or balconies. The ceramic facades of the housing complex were created with different clinker slips on a ETIC system. Go to sleep the new MARKONA.ZWEI construction project was built to the KfW 70 energy efficiency standard with an attached biomass heating plant..richtet.




Sandyellow smooth, Texel smooth, Winterhude, Juist smooth

1927/0 Sandyellow smooth



### ABC ceramic facade – Sandyellow, Texel, Juist and Blankenese






Sandyellow smooth, Winterhude black blue coloured



Winterhude black blue coloured, Blankenese dark coloured, Juist smooth



### ABC ceramic facade – Winterhude and Sandyellow

## ABC ceramic facade on thermal insulation / ETIC system.

E = External T = Thermal I = Insulation C = Composite


The ETIC system in a few steps.

# German Institute for Building Technology (DIBt), Berlin

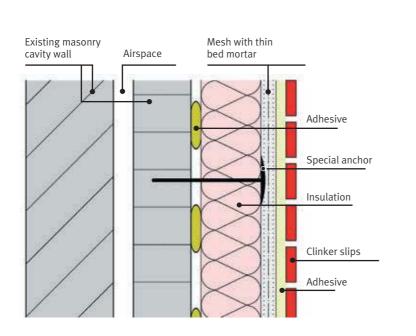
The ETIC system shown has received an pproval for:

**Mineral fibre insulation** max. insulation thickness: 200 mm max. building height: 100 m

### **Rigid polystyrene foam** max. insulation thickness: 200 mm max. building height: approx. 20 m



### Wall section, functional assembly











### Important

We recommend that facade renovation is carried out by a specialist company.

### Example of workflow

- 1a. + 1b. Application of adhesive to the insulation panels.
- 2a.+ 2b. Application of insulation panels to the facade.
- 3. Installation of a reinforcement layer.
- 4. Fastening of insulation panels with special anchors.
- 5. Application and smoothing of the second mortar layer.
- 6. Adhesive application.
- 7. Application of adhesive to the slip buttering-floating procedure)
- 8. Setting the slip in the adhesive.
- If the adhesive is set and the slip facade is completely dry, grouting can begin. There are two possibilities here:
- a. Smooth clinker slips can be grouted using a sponging procedure. The excess joint mortar is neatly washed off with a sponge float.
- b. Classic grouting with dry grouting mortar, jointing iron and hawk. This procedure is suitable for all clinker slips.
- 10. Standard clinker cleaner should be used for cleaning if the installed areas are contaminated with mortar. In every case, the effectiveness and suitability of this cleaner must be tested on the building in advance.
  Remmers Klinkerreiniger Combi WR, diluted 1 : 15 has produced good results.

### Important

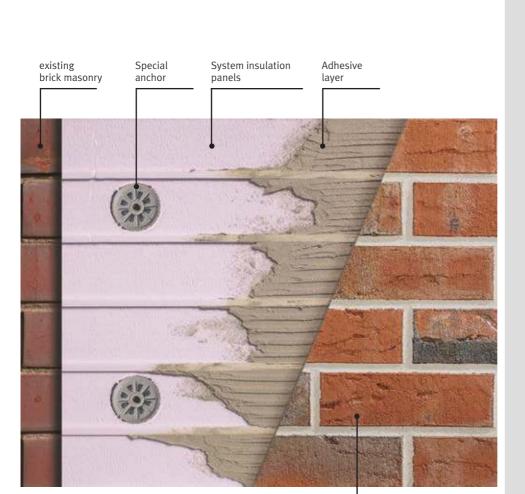
Also pay attention to the manufacturer's processing requirements. Thermal insulation and facade modernization in a few steps with the joint alignment system.

### German Institute for Building Technology (DIBt), Berlin

The joint alignment system shown has received approval for:

a max. insulation thickness: 100 mm a max. building height: approx. 20 m







Clinker slips

### Important

We recommend that facade renovation is carried out by a specialist company.


### Example of workflow

- 1. Application of adhesive to the insulation panels.
- 2. Setting insulation panels on the facade.
- *3*. Fastening of insulation panels with special anchors.
- 4. Adhesive application.
- 5. Apply adhesive mortar to the clinker slips.
- 6. Firmly press the clinker slips into the adhesive bed.
- 7. Install the angle slips.
- 8. If the adhesive is set and the slip facade is completely dry, grouting can begin. There are two possibilities here:
- a. Smooth clinker slips can be grouted using a sponging procedure. The excess joint mortar is neatly washed off with a sponge float.
- b. Classic grouting with dry grouting mortar, jointing iron and hawk. This procedure is suitable for all clinker slips.
- 9. Standard clinker cleaner should be used for cleaning if the installed areas are contaminated with mortar. In every case, the effectiveness and suitability of this cleaner must be tested on the building in advance. Remmers Klinkerreiniger Combi WR, diluted 1 : 15 has produced good results.

### Important

Also pay attention to the manufacturer's processing requirements.

# A beautiful facade is not an accident.



The random bond


# THE RANDOM BOND IS TYPICAL FOR A TRUE CLINKER FACADE.

In this style of brick laying, stretchers and headers alternate irregularly. The authentic appearance of a brick facade has its origins in monolithic construction. The header bricks ensure bonding of the masonry. This natural brick wall appearance has proven itself up to the present day.

With clinker slips, you are building on the traditional knowledge of good craftsmen, because the arrangement of half bricks in the masonry bond permits a multitude of natural masonry effects. Of course, other masonry bonds are also possible.

Decide on the random bond.

Two headers can easily be cut out of a clinker slip with a tile cutter, a flex or a wet saw.



Building corners with angle slips - Buchsbaumweg, Hamburg




Building corner with ledge, Buchsbaumweg, Hamburg



building corner with angle slip - 2100 Blankenese dark coloured

### Shaped ledge brick



# The correct execution of window lintels:

- 1. with angle slips
- 2. with header bricks and angle slips






### Window lintel laid in running bond.


We have developed a special lintel element with drip edge for execution of window lintels in running bond. For DF and NF bonds. The long leg of the angle groups deep into the masonry niche and clads the structural elements.

3. with window lintel angle










### ABC ceramic facade in clinker format - Product overview



51

240 mm	10 mm 115 mm		240 x 52 x 10 mm angle slip	240 x 71 x 10 mm angle slip	240 x 115 x 10 mm angle slip	Mineral fibre insulation	Rigid polystyrene foam
Nr.	Bezeichnung	Farbe	DF	NFNF	2 DF 2 DF	Base	Base
1828/0	Aubergine / smooth	blue violet flamed	*	•	*		•
1826/0	Baltrum / smooth	blue brown	•	٠	*		
1826/2	Baltrum / grained	blue brown	*	•	*		•
1924/0	Beige / smooth	beige self coloured	•	•		•	
1924/2	beige / grained	beige self coloured	*	•	*	•	•
1825/0	Borkum / smooth	red brown flamed	•	٠			
1825/2	Borkum / grained	red brown flamed	*	•	*		•
1926/0	Brown / smooth	Brown self coloured		٠		•	
1926/2	Brown / grained	Brown self coloured	*	•	*	•	•
1925/0	Grey / smooth	Grey self coloured	•	•			
1925/2	Grey / grained	Grey self coloured	*	•	*		•
1827/0	Juist / smooth	Red blue coloured flamed	•	•	*		
1827/2	Juist / grained	Red blue coloured flamed	*	•	*		•
1823/0	Lanzarote / smooth	yellow flamed	•	•			
1823/2	Lanzarote / grained	yellow flamed	٠	•	*		•
1821/0	Malta / smooth	red self coloured	•	•			
1821/2	Malta / grained	red self coloured	٠	•	*		•
1004/0	Naturally fired TO / smooth	red black flamed	*	•	*		
1004/2	Naturally fired TO / grained	red black flamed	*	•	*		•
1822/0	Nordkap / smooth	red coloured	•	•			
1822/2	Nordkap / grained	red coloured	•	•	*		•
1927/0	Sandyellow / smooth	yellow self coloured	*	•			
1927/2	Sandyellow / grained	yellow self coloured	•	•	*		•
1829/0	silver black / smooth	black, matte gloss	*	•	*		
1830/0	Texel / smooth	grey black	*	•	*		•
1831/0	Dresden / smooth	black flamed	*	•	*		
1831/2	Dresden / texture	black flamed	*	•	*		•
	slate grey texture		*	*	*	•	
	Slate coloured texture		*	*	*	•	•
	Bern		*	*	*		

\* available upon request

#### THE ESSENCE OF THE BRICK FACADE

The brick house has been a high quality building form of lasting value for centuries.

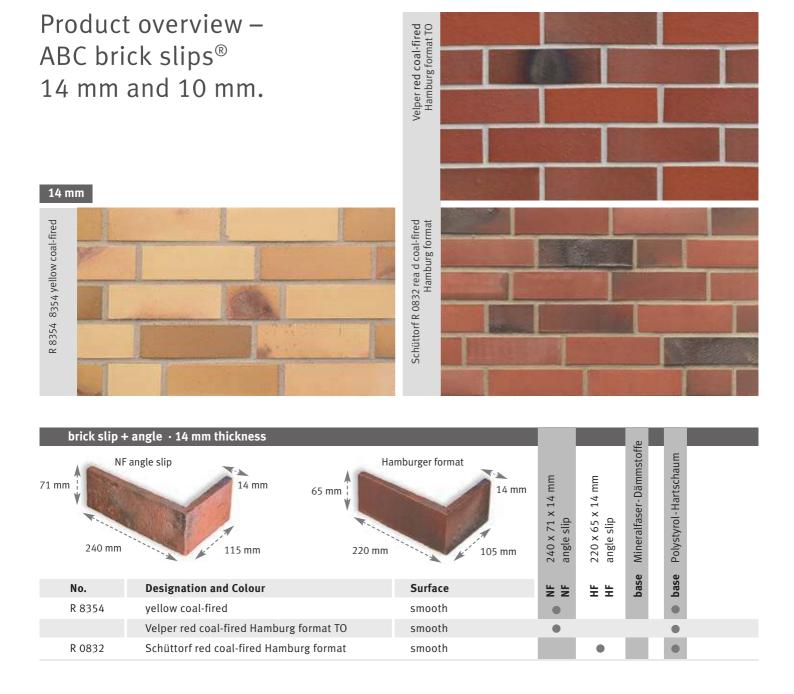
Beautiful brick villas, magnificent city houses from the turn-ofthe-century and the incredible diversity of historic brick architecture in North Germany, they are all an impressive document of brick culture - they are witnesses to building history and document the special significance of this building material.


ABC brick slips are produced in the traditional manner in our brick kilns. Their natural character defines the appearance of buildings, unmistakable brick houses in light, thin bricks from fired slate clay. ABC brick slips are manufactured as split slips in the classic process. Slight edge irregularities, deformations and spalling are deliberate and emphasize the typical clinker character in the completely grouted facade.

#### Additional ABC clinker and angle slips

in 12 mm and 15 mm thicknesses are available upon request. The 15 mm clinker slips are also available with a dovetailed back side.



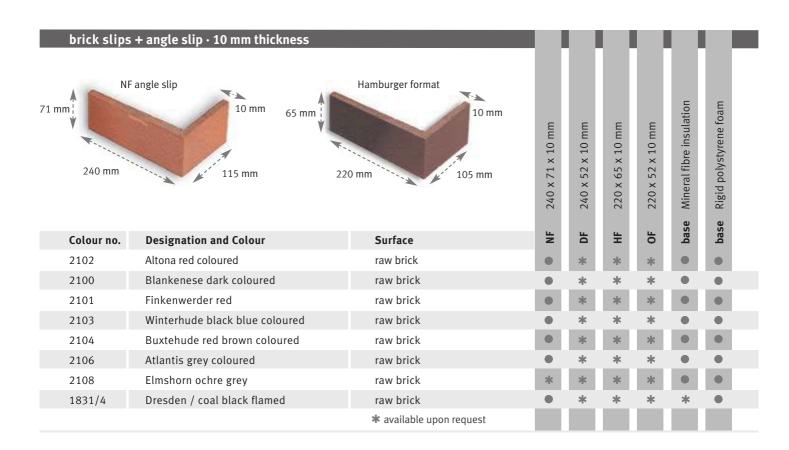




Änderungen vorbehalten / Subject to change · Drucktechnisch bedingt kann es zu Farbabweichungen kommen / For technical reasons there may be color variations

53

#### ABC brick slips ® 10 mm - Product overview



#### 2106 Atlantis



Änderungen vorbehalten / Subject to change · Drucktechnisch bedingt kann es zu Farbabweichungen kommen / For technical reasons there may be color variations

# ABC ceramic facade in the living room.

#### **INTERIOR DESIGN**

ABC ceramic facades offer a real alternative to brick patterned, artificial stone panels in interiors. A true brick wall can be achieved with an added thickness of as little as 16-20 mm.

The authentic character of brick slips is immediately impressive. They shape the space and create a comfortable, natural ambience in living rooms, restaurants and businesses. A decorative option that interior designers also know how to use. Lasting protection of interior walls must be achieved with every element of the ceramic facade. This offers numerous design options for schools, staircases and corridors (with graffiti protection).

The ABC colour and form programme enables implementation of diverse, creative concepts.



No individual approval for use in interior spaces is required for long formats greater than 490 mm and max. 665 mm.

#### 2100 Blankenese dark coloured

# Brick slips in ABC long format<sup>®</sup>.

**Basic format** 365 mm length Application in grid dimension: 115 – 240 – 365 mm




**Basic format** 490 mm length Application in grid dimension: 115 - 240 - 365 - 490 mm



**Special format \*** 600 mm length

\* An individual approval for use in outdoor areas is required for lengths over 490 mm!



Atlantis, Long format 365 mm, in random masonry bond




#### Long format building corners with angles

The basic format corners (365 mm length) are optimally designed with an angle of  $240 \times 115$  mm. In the random masonry bond, stretchers and headers alternate irregularly.

# Masonry pattern in ABC long format<sup>®</sup>.

#### Layout example:

Random masonry bond with 365, 240 and 115 mm.



ABC lo	ABC long format® in random bond								
Length	Percentage distribution in terms of area	DF pcs/m2	NF pcs/m2						
365 mm	70%	30	19						
240 mm	20%	12	10						
115 mm	* 10%	12	9						

\* cut from 240 mm slip on site


#### Long format


- A. Long format in classic masonry pattern with lengths of 365 mm, 240 mm, 115 mm\*.
- B. Long format in 490 mm-grid (pcs per m<sup>2</sup>)  $DE = 32 \text{ pcs}/m^2 \text{ , NE} = 24 \text{ pcs}/m^2 \text{ , 2DE} = 1$ 
  - $DF = 32 \text{ pcs/m}^2 \cdot NF = 24 \text{ pcs/m}^2 \cdot 2DF = 18 \text{ pcs/m}^2$
- C. An individual approval is necessary for long formats of more than 490 mm length to a max. of 600 mm length on ETIC systems. Not required when used **in interiors spaces.**

Product overview – Brick slips in ABC long format<sup>®</sup> 10 - 13,5 mm.

Atlantis, Long format 365 mm, in random masonry bond







### Brick slips in ABC long format® - Product overview



	t brick slips • 10 mm thickness .5 mm thickness upon request.		365 x 71 x 10 mm	365 x 52 x 10 mm	Mineral fibre insulation	Rigid polystyrene foam
Colour no.	Designation and colour	Surface	Ц	DF	base	base
2106-L	Atlantis • long format	smooth	•	*		
1830-L	Texel smooth • long format	smooth	٠	*		
2108-L	Elmshorn ochre grey • long format	smooth	•	*		
2104-L	Buxtehude • long format	raw brick	٠	*		
2102-L	Altona red coloured • Long format	raw brick	•	*		
2100-L	Blankenese dark coloured • long format	raw brick	•	*		
2101-L	Finkenwerder red• long format	raw brick	•	*		
2103-L	Winterhude black-blue coloured • long format	raw brick	٠	*	٠	
2104-L	Buxtehude red brown coloured • long format	raw brick		*		
2106-L	Atlantis grey coloured • long format	raw brick	٠	*		
2107-L	Teuto red coloured • long format	raw brick		*		
2100-L / 2103-L	Blankenese-Winterhude • long format	raw brick	٠	*		•
2110-L	Othmarschen grey coloured • long format	raw brick		*		
2878-L	Amrum seashell white • long format	raw brick	•	*		


★ auf Anfrage lieferbar

## Glazed ABC ceramic facade.

64

**ABC-3D-ceramic** Shaped parts to architectural and colour specifications





E-Werk Berlin Restoration and historic preservation, Berlin underground stations 360 fern green, Wilhelm-Busch school, Glinde/Hamburg Special colour and formats, Swiss project


65

# Product Overview – glazed ceramic facade.


Individual object colors with selected surfaces are available by default and in coordination with the planners for special architectural projects. The pictured colors are available in a short time.

textured surface, high gloss


# 300 Astral white and 300-L Astral white long format 6290-L light grey and 380-L Island grey Long format 390 deep black and 390-L deep black long format



67



Änderungen vorbehalten / Subject to change · Drucktechnisch bedingt kann es zu Farbabweichungen kommen / For technical reasons there may be color variations





**Glazes and variable formats** to individual specifications for distinctive architecture are available by arrangement.

69





Glazed	clinker and angle slips • 10	) mm thickness					
	240 mm	10 mm 115 mm	240 x 52 x 10 mm angle slips	240 x 71 x 10 mm angle slips	Mineral fibre insulation	Rigid polystyrene foam	
Colour no.	Designation	Colour	F F	NFN	Base	Base	
300	Astral white / smooth	white self-coloured gloss	*	•		•	
310	Rapeseed yellow / smooth	yellow self-coloured gloss	*	•	٠	•	
320	Apricot / smooth	orange self-coloured gloss	*	•		•	
330	Signal red / smooth	red self-coloured gloss	*	•		•	
340	Frisian blue / smooth	light blue self-coloured gloss	*	•		•	
350	Navy blue / smooth	dark blue self-coloured gloss	*	•		•	
360	Fern green / smooth	green self-coloured gloss	*	•		•	
370	Chestnut brown / smooth	brown self-coloured gloss	*	•	٠	•	
380	Icelandic grey / smooth	dark grey self-coloured gloss	*	•		•	
390	Deep black / smooth	black self-coloured gloss	*	٠		•	
400	Apple green / smooth	light green self-coloured gloss	*	•		•	
6281	lvory / light	light yellow self-coloured gloss	*	•	•	•	
6280	lvory / dark	light ochre self-coloured gloss	*	•		•	
6270	Greenland / smooth	light grey self-coloured gloss	*			•	


\* available upon request

12 mm thick, glazed ABC clinker and angle slips always have a thin-bed back side. The 13.5 mm clinker slips are available with a dovetail back side. Glazed clinker slips for use on mineral fibre insulation are available upon request.





1208 Kitzbühel

1660/0 Cordoba smooth



## Product overview - Creativa.





Änderungen vorbehalten / Subject to change · Drucktechnisch bedingt kann es zu Farbabweichungen kommen / For technical reasons there may be color variations

mat grey	
ong for - Light g	
1666/0 Tasna smooth long format and 6290/L Light grey	
asna sr and	
66/0 T	
16	

Creativa glaz	ed clinker and angle slips $\cdot$ 10 mm thickness						
240 mm	10 mm 115 mm	240 x 52 Angle slip	240 x 71 Angle slip	240 x 115 angle slips	<b>Base</b> Mineral fibre insulation	Rigid polystyrene foam	
Colour no.	Designation	DF	N F N	2 DF 2 DF	<b>Base</b> Miner	Base	
1207	Salzburg	*	٠	*	•	•	
1208	Kitzbühel	*	٠	*		•	
1307	Red coloured textured	•	•			•	
1308	Red coloured textured sanded	*	٠			•	
1309	White textured	*	•	*	•	•	
1659/0	Kesch smooth		*	*	•		
1659/2	Kesch textured	•	*	*	•	•	
1666/0	Tasna smooth		•	*	•		
1666/2	Tasna textured	٠	•	*	•	•	
1701	Sandstone	*	•	*	•		
1702	Copper	*	•	*	•	•	
1704	Bronze	*	•	*	•		
1707	Manganese	*	•	*	•	•	
2001	Granite grey	*	٠	*	•		
2003	Granite red	*	•		•	•	
1005	Black glazed	*	•	*	•	•	
	Blankenese rustic (rustic texture can be produced in all colours)	*	•	*	•	•	


\* available upon request

# ABC ceramic facade mixed formats.

Mixed long formats • light and medium grey matte surface, dark grey gloss




## Size overview ceramic facade and brick slips.



# **Brick slips** 290 x 52 mm 290 x 65 mm 290 x 71 mm

#### Ceramic facade long format



#### **Quarter stone format**

Special ceramic facade formats



665 x 113 mm

# Package and delivery data - ABC ceramic facades.



#### Packing data $\cdot$ 13.5 mm + 15 mm thickness

0						
Packing data	Slips	Slips	Slips	Corner slips	Slips	Slips
	239/50/13.5	239/50/13.5	239/69/15	239/112/69/15	239/69/13.5	365/52/10
pcs / sq. m / vert. m	64 pcs/sq. m	64 pcs/sq. m	48 pcs/sq. m	12 pcs/vert. m	48 pcs/sq. m	42 pcs/sq. m
kg / sq. m / pc	21 kg/sq. m	24 kg/sq. m	24 kg/sq. m	0,72 kg/pcs	21,5 kg/sq. m	18 kg/sq. m
pcs/package	36 pcs/package	30 pcs/package	34 pcs/package	7 pcs/package	36 pcs/package	34 pcs/package
sq. m / package	0,56 sq. m/pack.	0,46875 sq. m/pack.	0,708 sq. m/pack.		0,75 sq. m/pack.	0,8 sq. m/pack.
sq. m / pallet	40,32 sq. m/pal.	33,75 sq. m/pal.	42,48 sq. m/pal.		45 sq. m/pal.	62,4 sq. m/pal.
pcs / pallet	2592 pcs/pal.	2160 pcs/pal.	2040 pcs/pal.	840 pcs/pal.	2160 pcs/pal.	2652 pcs/pal.
packages / pallet	72 packages/Pal	72 packages/pal.	60 packages/pal.	120 packages/pal.	60 packages/pal.	78 packages/pal.
kg / pallet	847 kg/pal.	810 kg/pal.	1020 kg/pal.	605 kg/pal.	968 kg/pal.	1123 kg/pal.

Slips are manufactured in pairs. They must be separated on site.

#### Packing data · slips DF + NF

Slips	Slips DF	Slips DF	Corner slips DF	Slips DF	Corner slips DF	Slips NF	Slips NF
Packing data		240/52/8	240/52/10	240/115/52/10	240/52/14	240/115/52/14	240/71/7 240/71/8
pcs / sq. m / vert. m	64 pcs/sq. m	64 pcs/sq. m	16 pcs/sq. m	64 pcs/sq. m	16 pc/vert. m	48 pcs/sq. m	48 kg / sq. m / pc
kg / sq. m / pc	15 kg/sq. m	17 kg/sq. m	0,5 kg/ pc	25 kg/sq. m	0,5 kg/ pc	14,05 kg/sq. m	14 kg/sq. m
pcs/package	60 pcs/package	48 pcs/package	10 pcs/package	30 pcs/package	8 pcs/package	68 pcs/package	60 pcs/package
sq.m/package	0,938 sq. m/pack.	0,75 sq. m/pack.		0,47 sq. m/pack.		1,417 sq. m/pack.	1,25 sq. m/pack.
sq. m / pallet	67,536 sq. m/pal.	54 sq. m/pal.		33,84 sq. m/pal.		85,02 qm/Palette	75 sq. m/pal.
pcs / pallet	4320 pcs/pal.	3456 pcs/pal.	1200 pcs/pal.	2160 pcs/pal.	768 pcs/pal.	4080 pcs/pal.	3600 pcs/pal.
packages / pallet	72 packages/pal.	72 packages/pal	120 packages/pal	72 packages/pal	96 packages/pal	60 packages/pal	60 packages/pal
kg / pallet	1013 kg/pal.	918 kg/pal.	600 kg/pal.	846 kg/pal.	384 kg/pal.	1195 kg/pal.	1050 kg/pal.

Slips are manufactured in pairs. They must be separated on site.

#### Verpackungsdaten · Riemchen NF + 2DF + HF

verpackungsua	Verpackungsuaten · Kienichen NF + 20F + HF										
Riemchen	Riemchen NF	Eckriemchen NF	Riemchen 2DF	Eckriemchen 2DF	Riemchen HF	Eckriemchen HF	Riemchen NF	Eckriemchen NF			
Verpackungsdaten	240/71/10	240/115/71/10	240/115/10	240/115/113/10	220/65/14	220/105/65/14	240/71/14	240/115/71/14			
pcs / sq. m / vert. m	48 pcs/sq. m	12 pcs/vert. m	33 pcs/sq. m	8 pcs/vert. m	56 pcs/sq. m	13 pcs/vert. m	48 kg/sq. m/pc	12 pcs/vert. m			
kg/sq.m/pc	18,5 kg/sq. m	0,6 kg/pcs	20 kg/sq. m	1,1 kg/sq. m	26 kg/sq. m	0,9 kg/pcs	29,4 kg/sq. m	0,9 kg/pcs			
pcs/package	48 pcs/pack.	10 pcs/pack.	24 pcs/pack.	20 pcs/pack.	24 pcs/pack.	8 pcs/pack.	24 pcs/pack.	8 pcs/pack.			
sq.m / package	1 sq. m/pack.	-	0,727 sq. m/pack.	-	0,4286 sq. m/pack	-	0,5 sq. m/pack.	-			
qm / pallet	60 sq. m/pal.	-	52,344 sq. m/pal.	-	32,145 sq. m/pal.	-	37,5 sq. m/pal.	-			
pcs / pallet	2880 pcs/pal.	1200 pcs/pal.	1728 pcs/pal.	720 pcs/pal.	1800 pcs/Pal	768 pcs/pal.	1800 pcs/pal.	768 pcs/pal.			
packeges / pallet	60 Pakete/Pal	120 pack./pal.	72 pack./pal.	36 pack./pal.	75 pack./pal.	96 pack./pal.	75 pack./pal.	96 pack./pal.			
kg / pallet	1110 kg/pal.	720 kg/pal.	1047 kg/pal.	792 kg/pal.	836 kg/pal.	691 kg/pal.	1103 kg/pal.	691 kg/pal.			

Slips are manufactured in pairs. They must be separated on site.


## Specifications.



#### Mortar contamination

Standard clinker cleaner must be used for cleaning mortar contamination from installed areas. In every case, the effectiveness and suitability of this cleaner must be tested on the building in advance.

**We recommend:** Remmers-Klinkerreiniger Combi WR, diluted 1 : 15.



#### **Material thicknesses**


ABC clinker and angle slips are available in 10 mm, 12 mm, 13.5 mm and 14 mm thicknesses.

> 52 mm, long format

> 113 mm, long format

14 mm 13,5 mm 12 mm 10 mm

#### Formats



## Requirements for ceramic facade on external thermal insulation composite systems.

Proven by test certificates: ABC ceramic clinker slips comply with building regulation specifications.

1. DIN EN 771-1/May 2011, Part 1 regulates:

- frost resistance
- and additional properties
- According to DIN 18515, Part 1 for exterior wall claddings, the following apply: Section 1, area of application, rules:
- slip area ≤ 0.12 m<sup>2</sup>
- Slip side length ≤ 0.49 m
- Slip thickness ≤ 15 mm

Section 4.3, building materials, rules:

- a maximum pore radius over 0.2 μm (2 X 10-4)
- an adhesion layer pore volume of at least 20 mm<sup>3</sup>/g
- 3. According to specifications of the German Institute of Building Technology (DIBt), Berlin, the following apply:
- maximum water absorption of 3%, with mineral fibre insulation
- maximum water absorption of 6%, with rigid polystyrene foam insulation panels

#### **Clinker slip requirement**

The stated clinker slip quantities per m<sup>2</sup> include joints (12 mm).

- quarter brick format

900.00		
122 x 69 mm	96 pieces pro m <sup>2</sup>	
– DF	240 x 52 mm	64 pieces pro m <sup>2</sup>
– NF	240 x 71 mm	48 pieces pro m <sup>2</sup>
- 2DF	240 x 113 mm	33 pieces pro m <sup>2</sup>
<ul> <li>long format</li> </ul>	365 x 52 mm	43 pieces pro m <sup>2</sup>
<ul> <li>long format</li> </ul>	490 x 52 mm	32 pieces pro m <sup>2</sup>

Example: 1950 residential building

## Warm a wrapping saves heating costs.

#### FROM OLD BUILDING TO **ENERGY-SAVING PROPERTY.**

Example: Residential building built in 1950 Uninsulated exterior walls compared with exterior walls with 12 cm of thermal insulation

Energy consumption with uninsulated exterior walls	<b>295 kWh/m</b> ²
Energy consumption with insulated exterior walls, 12 cm	210 kWh/m²
	Energy savings approx. 30%




Thermal insulation of the exterior walls significantly lowers consumption of heating energy.

In the residential building example, built in 1950, the annual heating energy consumption is reduced from 295 kWh/m2 to 210 kWh/m<sup>2</sup>. The potential energy savings with insulated exterior walls (12 cm) is approx. 30 percent.

With every additional energy-saving measure, such as installation of thermally insulated windows and roof insulation, the savings impact increases.

In addition to the significant energy savings of approx. 30 percent in the residential example with 120 m<sup>2</sup> of living area, the annual output of environmentally harmful  $CO^2$  is reduced by approx. 71 kg/m<sup>2</sup>. You can find more information about thermal insulation composite systems (ETIC systems) at: www.heizkosten-einsparen.de



## THE STATE PROMOTES THERMAL INSULATION OF EXTERIOR WALLS

#### **Energy savings consultation**

The federal government promotes energy consultation for residential buildings in accordance with the Federal Ministry for Economic Affairs and Energy directive concerning promotion of on-site energy consultation for residential buildings - On-site consultation - dated 29/10/2014 (German Federal Gazette BAnz AT 12/11/2014). Energy-oriented renovation of residential buildings plays a key role in the success of the energy system transformation. The objective of the support is to trigger private investments that lower energy consumption in residential buildings and reduce environmental pollution, especially CO<sup>2</sup> emissions. This supports the energy policy goal of a largely climate-neutral building stock in 2050.

#### Experts

Get advice from an expert. You will need one anyway, if you apply fora grant from the KfW. This also applies to individual measures such as exterior wall insulation. We also recommend that you consult an expert for qualified construction monitoring, which can also be subsidized.

#### Energy certificate for buildings

Like a wanted poster, the energy certificate documents the energy standard of the building. The owner must present an energy certificate when renting or selling an apartment or house. Potential buyers or tenants are thus informed about the anticipated amount of energy costs, which represent an ever-increasing percentage of housing costs in unrenovated buildings. Non-residential buildings (such as offices, administrative buildings, commercial or shopping centres) require a so-called "energy certificate for non-residential buildings".

#### Funding programmes for energy oriented renovation

An energy expert can lead you safely

Make the correct energy-saving decisions - nowadays,

Advice can be obtained from architects, engineers, insulation experts and energy consultants. The district and municipal administrations and environmental offices in your region have lists of local energy consultants and will be happy to provide information.

You can also find a list of insulation experts online. www.energie-effizienz-experten.de/expertensuche/

through the thermal jungle.

an expert is indispensable.

There are numerous federal and regional funding programmes. They should be scrutinised, based on the latest information, because they change very quickly. References to important current federal funding programs are listed below:

#### Energy-efficient renovation - 151/152 loan

For renovation to KfW efficient house standard or individual energy oriented measures

www.kfw.de/inlandsfoerderung/Öffentliche-Einrichtungen/ Wohnwirtschaft/ Finanzierungsangebote/Energieeffizient-Sanieren-Kredit-(151-152)/

## IKK - Energy oriented city renovation - Energy efficient renovations for municipalities that renovate buildings

www.kfw.de/inlandsfoerderung/Partner-der-KfW/Kommunen/Relevante-Förderprodukte/218.html Energy-efficient renovation - construction monitoring For design and construction monitoring by experts www.kfw.de/inlandsfoerderung/Privatpersonen/Bestandsimmobilien/Finanzierungsangebote/Energieeffizient-Sanieren-Baubegleitung-(431)/

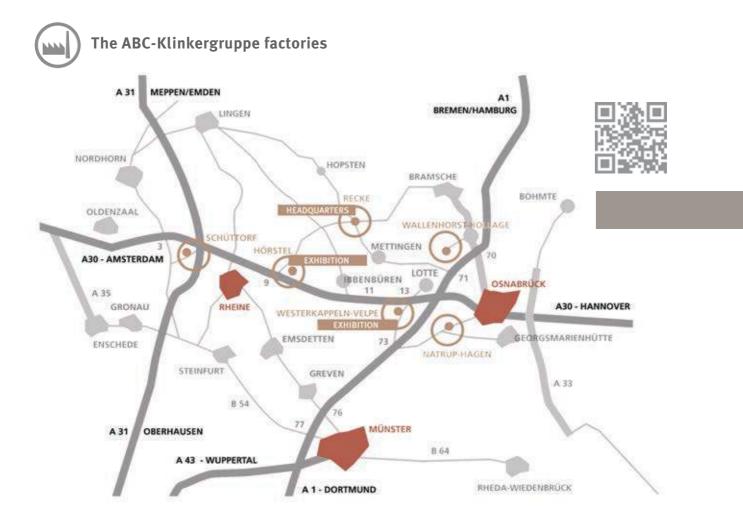
79

# Helpful building renovation partners.



#### **ABC-Keramik**

H & R Berentelg GmbH & Co. KG Industriestraße 10 D-49492 Westerkappeln Tel. +49 (0) 54 56 / 93 470 · Fax +49 (0) 54 56 / 93 47 40 abc@abc-klinker.de www.abc-klinker.de



Recker Ziegelwerk · Berentelg & Hebrok OHG Mettinger Straße 135 · D-49509 Recke Tel. +49 (0) 54 53 / 9 30 50 · Fax +49 (0) 54 53 / 93 05 55

Klinkerwerk Hörstel · A. Berentelg & Co. KG Dornierstraße 11 · D-48477 Hörstel Tel. +49 (0) 54 59 / 93 430 · Fax +49 (0) 54 59 / 93 43 30 Ausstellung "Ringofen" im Klinkerwerk Tel. +49 (0) 54 59 / 93 43 11

Klinkerwerk Schüttorf · A. Berentelg & Co. KG An der Ziegelei 6 · D-48465 Schüttorf Tel. +49 (0) 59 23 / 96 000 · Fax +49 (0) 59 23 / 96 00 20 Hollager Ziegelwerk · Berentelg & Hebrok GmbH & Co. KG Hollager Straße 106 · D-49134 Wallenhorst-Hollage Tel. +49 (0) 54 07 / 8 30 40 · Fax +49 (0) 54 07 / 5 93 30

KDW-Klinkerdachziegelwerk GmbH & Co. KG Ziegeleiweg 1b · D-49170 Natrup-Hagen Tel. +49 (0) 54 05 / 6 19 19 60 · Fax +49 (0) 54 05 / 6 19 19 70

#### Headquarters



Grüner Weg 8 · D-49509 Recke Tel. +49 (0) 54 53 / 93 330 · Fax +49 (0) 54 53 / 93 33 45 abc@abc-klinker.de www.abc-klinker.de

